

Microbial responses during the transition to polar night in permanently ice-covered Antarctic lakes



Trista J. Vick and John C. Priscu


Department of Land Resources and Environmental Sciences, Montana State University, Bozeman, MT

Abstract

A majority of the research on the Antarctic continent occurs during the austral spring and summer (October-January), a period of continuous sunlight, when field support is readily available. Through additional logistical efforts, we were able to collect the first data on the McMurdo Dy Valley (McM) lakes during the transition from summer to winter (October-April). A combination of bacterial productivity data and 15S ribsoamal RNA gene tag sequence libraries allowed us to examine ecosystem responses as photosynthetic input of new carbon stopped. Microbial protein biosynthesis increased in the east lobe of Lake Bonney and in Lake Hoare during March and April (p<0.05); there was no change in protein biosynthesis in the west lobe of Lake Bonney or in Lake Fryxell. DNA replication was not affected (p<0.05) by the onset of complete darkness, inferring that the bacteria do not rely directly on phytoplankton primary production as their source of organic carbon during this period. An overall decoupling of bacterial protein biosynthesis and DNA replication also occurred during the transition to winter. Protein biosynthesis in creased relative to DNA replication as darkness set in, which may signify decreasing rates of cell division. Such a shift in cellular function, in combination with continued bacterial production, indicates that bacterioplankton in the MCM lakes remain active during the polar night, but may direct more energy towards survival than reproduction. Our results indicate that concurrent measurement of protein synthesis in dNA synthesis in dark, sub-ice aquatic systems can provide important information on the physiological state of the microorganisms present.

Site location

MCM lakes in the Taylor Valley in southern Victoria Land, Antarctica. The valley contains four major basins. Moving from east to west they are: Fyxell (IF on map), Loare (IH on map), East Lobe Bonney (LBo on map), and West Lobe Bonney (Lbo on map).



Hypotheses

- The onset of winter darkness induces a cascade of physiological changes in the microbial communities of McMurdo Dry Valley Lakes:
- Heterotrophic bacterial communities are indirectly affected by the onset of winter darkness via the loss of new organic carbon from primary production.
- H_A: Heterotrophs utilize other carbon sources during the winter; therefore heterotrophic productivity continues year-round.
- Ha: Heterotrophic productivity decreases during the
- winter.
 H_A: Bacterial community structures shift during the

Methods

East Lobe Lake Bonney

- Heterotrophic bacterial productivity was measured between November 2007 and April 2008 using radioactively labeled thymidine and leucine as substrates (20nM, 20hr incubation)
- Samples were collected in November 2007 and March 2000 and used to generate tag sequence libraries (collaboration with MIRADA LTER) for diversity comparisons.

Lake Fryxell

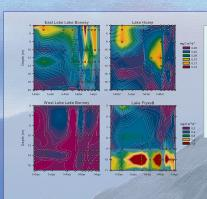


Figure 1 Bacterial Productivity measured by ³H- labeled Thymidine incorporation

Contour plots for the photic zones of the Taylor Valley lakes during the summerfall transition of 2007-2008. Thymidine incorporation is a proxy for DNA synthesis.

Note the difference in colo scales for East Lobe Bonney and Hoare, and West Lobe Bonney and Fryxell. The white points represen sample points.

Figure 2


Contour plots for the photic

zones of the Taylor Valley

lakes during the summerfall transition of 2007-2008 Leucine incorporation is a

Note the difference in colo scales for East Lobe

proxy for protein production.



References

- Chin-Leo, G., and Kirchman, D.L. Estimating bacterial production in marine waters from the simultaneous incorporation of thymidine and feucine. Applied and Environmental Microbiology, 1988. 54(8).
- 2. Priscu, J.C., et al., Carbon transformations in a perennially ice-covered Antarctic lake. Bioscience, 1999. 49(12).
- Roberts, E.C. and Laybourn-Parry, Mixotrophic cryptophytes and their predators in the Dry Valley lakes of Antarctica. Freshwate Biology, 1999. 41(4).
- Sattley, W.M. and Madigan, M.T., Isolation, Characterization, and Ecology of Cold-Active, Chemolithotrophic, Sulfur-Oxidizing Bacte from Perennially Ice-Covered Lake Fryxell, Antarctica. Applied and Environmental Microbiology, 2006. 72(8).
- from Perennially (ce-Covered Lake Fryxell, Antarctica. Applied and Environmental Microbiology, 2006. 72(8).
 5. Shiah, F.K. and Ducklow, H.W., Bacterioplankton growth responses to temperature and chlorophyll variations in estuaries measured by thymidine-leucine incorporation ratio. Aquatic Microbial Ecology, 1997. 13(2).
- Takacs, C.D. and Priscu, J.C., Bacterioplankton dynamics in the McMurdo Dry Valley lakes, Antarctica: Production and biomass loss over four seasons. Microbial Ecology, 1998. 36(3).
- Harris, J.K., et al., New Perspectives on Uncultured Bacterial Phylogenetic Division OP11. Applied and Environmental Microbiology, 2004. 70(2).

Acknowledgement

This material was supported by NSF-OPP grant 0631494 to J.C. Priscu. The authors would like to thank Raytheon Polar Services Company and Petroleum Helicopters Inc. for logistical support in Anterotica, as well as all of the members of the 2007-2008 field teams and supporting members the IPY and LETR Internative handless damples and data during the season.

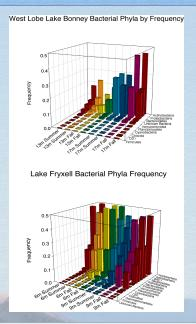


Figure 4 Bacterial Diversity Data from West Lobe Lake Bonney and Lake Fryxell, showing bacterial phylum-level diversity (tag frequency in total library) based on tag sequence libraries. Samples were collected in November (summer) and March (fall) at 13 and 17 meter and 6 and 9 meter depths in the water columns of West Lobe and Fryxell, respectively. Minor phyla (frequencies of <10⁴) are not shown.

Cyanobacteria decreased by an average 86% at 13m in West Lobe, while Bacteroidetes increased by 75% between November and March sample points. At 17m in West Lobe, Firmicutes and candidate division 0.017 (OPT1 derived division 1) increased by an average of 52% and 362%, respectively, between November and

Al 6m in Lake Fryxell, Cyanobacteria and Firmioutes increased by an awarage of 399% and 669%, respectively, Candidate division OD increased by 45%. Bacteriodises and Plandomyscles decreased by 65% and 61%, respectively, between November and March. Al 9m in Lake Fryxell, Acidobacteria and Cyanobacteria increase by an average of 165% and 119%, respectively, while Planctomycetts and Firmicules decreased by 75% and 73% between November and March.

Conclusions

- . Heterotrophic **bacterial productivity** was between approximately 10^3 and $2 \text{ mg C m}^2 d^4$ in all lakes, throughout the season, but **peaked at variable depths** in the water column. Productivity was highest in Lake Fryxell (Figure 1 and 2).
- Bacterial productivity dropped, and then recovered, in all lakes during March, indicating a possible shift in community structure or physiology (Figures 1, 2, and 3, and Conclusions 4, 5, and 6).
- End of season increases in leucine incorporation indicate a possible shift in cellular function from population growth to survival (Shiah and Ducklow, 1997). Leu:Tdr was consistently >1 in all lakes except for Fryxell (Figure 3).
- Cyanobacteria decreased in frequency in West Lobe, but increased in Lake Fryxell. Increases could be due to upward migration of the phototrophic bacteria in the water column as sunlight decreased (Figure 4).
- Firmicutes, which include many heterotrophic spore formers increased in frequency in both lakes. The ability to form spores may help the organisms to survive decreased input of organic carbon in the winter (Figure 4). Sporulation could explain the drop in productivity (Conclusion 2)
- Candidate division OD1, which has no cultivated members, increased at 6m in Lake Fryxell
 depth and 17m in West Lobe (Figure 4). OD1 signatures are commonly found in sulfidic
 environments, such as Lake Fryxell, and the organisms may be important in sulfur cycling
 (Harris et al. 2004)